1.7.12a Release Notes

Release 1.7.12 contains solutions for providing an easier install of i2b2, redesigned Find Terms, totalnum counting scripts, new Authentication protocols, and REDCAP import. Also included are other enhancements to the i2b2 Webclient, the ACT ontology, and bug fixes. Release 1.7.12a includes several bugfixes, including a very important query queueing improvement.

After reading this documentation, please go to the Quick Upgrade Guide for the details about upgrading your i2b2 software. If you are installing from scratch, refer instead to the Quick Install Guide (and optionally the full i2b2 Installation Guide).

- i2b2 Release 1.7.12
 - Highlight of Features
 - Backend Features
 - Frontend Features
 - Redesigned Find Terms By Name
 - New Webclient Documentation
 - Improved view of Left Pane in maximized mode
 - Larger Query Results Panel view after Query run
 - Community-Contributed Features
- Feature Configuration
 - Easier i2b2 Install
 - Authentication Protocol Support for NTLM2/OKTA
 - RedCap Import Setup
 - Totalnum Scripts Setup
 - ACT Ontology Setup
 - Using Extended Query-By-Value Flags
 - Configuring the Expanded Webclient Left Pane
- Changelog
 - Database Drivers
 - i2b2 Database Changes
 - i2b2 Server and Client Changes
 - New Features and Improvements
 - Bug Fixes

- i2b2 Release 1.7.12a
 - i2b2 Server Side Fixes:
 - i2b2 Web Client Fixes:
 - i2b2 Database Fixes:

i2b2 Release 1.7.12

Release Date: December, 2019

Highlight of Features

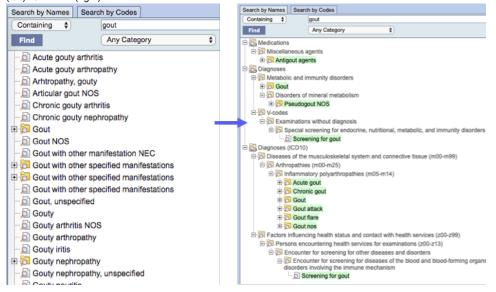
Backend Features

- Easier Install
 - Pre-built War file for easier distributions of the application
 - Properties files are moved from static files to a table in the database
- Authentication protocol support for OKTA and NTLM v2.
- Database scripts to generate Totalnum counts for Ontology Terms for POSTGRESQL, ORACLE and SQL SERVER databases
- REDCap data import into i2b2, with ontology creation from REDCap forms
- Documentation updates for Apache Webserver timeout settings for previous queries run.

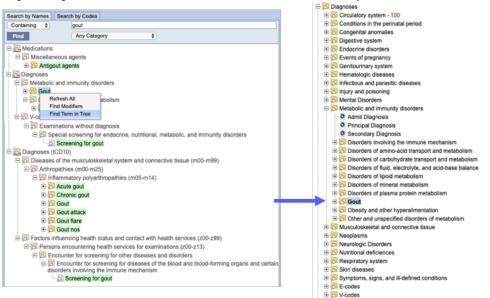
Frontend Features

Redesigned Find Terms By Name

• Find terms shows the terms' contextual hierarchy, and terms that are children of other search results are not returned. Shown here: 1.7.11 (left) vs. 1.7.12 (right)



Right-clicking on a term and then "Find Term in Tree" shows the entire hierarchy around the selected term.



New Webclient Documentation

- Included in the client and also on the Webclient Community Wiki page.
- · Featuring:
- 3-minute screencast tutorial
- · Better overviews and guideposts
- More task-oriented teaching

Very and the second sec	Query Tool	
	1 Smart	(a) (a) Maximum (a) (a)

Improved view of Left Pane in maximized mode

• In maximized mode, the left pane now makes all tabs accessible.

ſ	Terms Find Terms	Info	Workplace	Queries	Find Queries	ō 🖬 🖣

Larger Query Results Panel view after Query run

When a query with breakdowns has finished, the results panel temporarily expands slightly to accommodate the breakdown graphs display.

Contribution Contributor ACT Ontology ACT Technology and Data Harmonization Team ACT Diagnoses ICD-9-CM E ACT Laboratory Tests University of Pittsburgh 🖻 🛜 Diagnoses Easier-to-read counts Nick Brown and Griffin Weber Circulatory system - 108,546,731 E Conditions in the perinatal period - 5,446 Beth Israel Deaconess Medical Center in be constrained by the value itself or by the h Extended query-by-value Robert Bradford flags · Dyfag O By value University of North Carolina Totalnum in find terms Mauro Bucalo 🗄 🔂 Diagnoses E Circulatory system - 108,546,731 University of Pavia Visual Design of new Find Leaf Team Terms University of Washington

Community-Contributed Features

	 O Diagnoses ± 133 O Respiratory system ± 133 O Chronic obstructive diseases ± 133 O Asthma ± 133 O Asthma ± 133 O Asthma, unspecified ± 133 O Asthma, unspecified type, with acute exacerbation ± 45
Dan Vianello Center for Biomedical Informatics, Washington	(Part of overall totalnum scripts in this release.)

Feature Configuration

Easier i2b2 Install

The i2b2 server can now be installed using a pre-built war file instead of having to build it from source, or the war file can be built from source much more easily. More information is in the updated Installation Guide. The properties files are now stored in the database.

Authentication Protocol Support for NTLM2/OKTA

• User Set up with OKTA Configuration: On the Admin page, under Manage Users,

Add a Parameter domain and assign the values as below. Parameter value will be your institution domain name.

e Hive e Cells	Please select which para	meter screen you want to access.
e Projects	Parameter Name:	domain
e Users	Parameter Value:	
no Params	Parameter Data Type:	Text 🔹
domain		Delete Save Cancel
domain_controller		
authentication method		

Add a second parameter domain_controller as below. Parameter value will be your institution domain_controller value

e Hive	Please select which parameter screen you want to access.
e Projects	Parameter Name: domain_controller
e Users	Parameter Value: reducto ecliparties og
no	
Params	Parameter Data Type: Text
domain	Delete Save Cancel
domain_controller	
authentication method	

Add the final parameter authentication_method as below. Parameter value will be OKTA

ge Hive ge Cells	Please select which para	ameter screen you want to access.	
ge Projects	Parameter Name:	authentication_method	
ge Users	Parameter Value:	OKTA	
emo	Parameter Data Type:	Text	
Params		Delete Save Cancel	
domain			
-domain_controller			
authentication_metho			

• User Set up with NTLM2 Configuration: On the Admin page, under Manage Users,

Add a Parameter domain and assign the values as below. Parameter value will be your institution domain name.

e Hive e Cells	Please select which para	ameter screen you want to access.
e Projects	Parameter Name:	domain
e Users	Parameter Value:	
no Params	Parameter Data Type:	Text
domain domain controller		Delete Save Cancel
authentication method		

Add a second parameter domain_controller as below. Parameter value will be your institution domain_controller value

e Hive e Cells	Please select which para	ameter screen you want to access.
e Projects	Parameter Name:	domain_controller
e Users	Parameter Value:	na Sara del parti del dig
no		
Params	Parameter Data Type:	Text Y
domain		Delete Save Cancel
domain_controller		
authentication method		

Add the final parameter authentication_method as below. Parameter value will be NTLM2

Hive	Please select which parameter screen you want to access.
: Cells	Thease select which parameter screen you want to access.
Projects	Parameter Name: authentication_method
Users	Parameter Value: NTLM2
10	
^v arams	Parameter Data Type: Text
domain	Delete Save Cancel
-domain_controller	
authentication_method	

RedCap Import Setup

Currently, the following REDCAP Features are supported in i2b2.

- Project level :
 - Only one unique redcap project id can be assigned to each i2b2 project(system finds the first project it encounters and assigns it, so two projects cannot have same REDCAP project id:
- Form level:
 - Renaming a Form in Redcap will create a new record in table access instead of updating the original record which means in i2b2 the original survey will still show in Ontology in addition to creating the renamed survey as a new Ontology item.
 - On adding a new Field/editing a field in the REDCAP form, the form needs to be explicitly associated with the record again to take effect in i2b2
 - Data triggers happen only on Form SAVE button.
 - Only Form SAVE as a URL survey or Admin edit/add record Saves, triggers i2b2 Ontology creation. Other forms of Form creation in REDCAP- by Data import tool, API format, will not trigger Ontology creation in i2b2)
 - Ontology is only displayed in Tree structure format in i2b2. Pop up display (sometimes called query-by-value) is not supported. (example as below)

CHECKBOXES MULTIPE ANSWERS

- --- 🔎 Asian
- 🔊 Black or African American
- 🔊 More Than One Race
- Native Hawaiian or Other Pacific Islar
- --- Discourd / Dot Reported

---- White

E Checkboxes multiple answers



- --- 🔁 3
- --- 🔊 4
- 🔊 5

• There is no mapping of records submitted in REDCAP to existing patient_ids in i2b2. The scope of this release is limited to adding new record rows in Observation_fact table and Updating the fields of records added.

• Field level:

- The following project fields from REDCAP are supported in i2b2.
 - TEXT BOX
 - CHECKBOX
 - RADIO BUTTON
 - DROPDOWN
 - YES-NO
 - TRUE-FALSE
 - SLIDER / VISUAL ANALOG SCALE
 - DESCRIPTIVE TEXT
 - NOTES BOX
 - SIGNATURE
 - DYNAMIC QUERY(SQL)
- Text box (Short text)Number and Date/Time) with Validation capability in REDCAP validation will work only as a simple text String search in i2b2
- Check box, Multiple Choice, Yes-No, True-False Form fields will appear as a Tree format in i2b2 (Popup display is not supported)

REDCAP SETUP CONFIGURATION

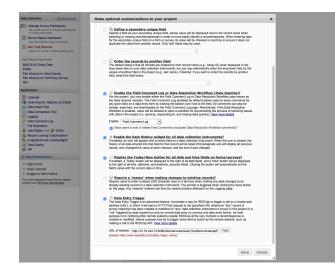
1) Set Project Params (PM_PROJECT_PARAM)

Name	Value	Description
REDCAP_TOKEN _PID_{pid}	(7B42348B7C5112 3432048B51EAA)	Required: Get the pid value from the Redcap project url. Set the pid parameter name to this value
		Reta_Postgres REDCap Re

		• Get the API Key from Redcap. Logon to Redcap, and on the right side under applications click API. Then, select Generate token, and use this token for the value for the parameter.		
		REDCap mySCILHS PAH development		
		s langt i sa quadra		
		Image: Control Image		
		Concernent and c		
REDCAP_SURVE Y_PROJECT	(pid)	Required: Set the Value parameter to the pid value from the Redcap project url.		
REDCAP_ONTOL OGY_REFRESH	Y	Optional, Defaults to Y Y - Every time a form is submitted the i2b2 metadata ontology gets regenerated		
		N - Do Not regenerate the metadata ontology.		
		NOTE: When first setting up i2b2/redcap this needs to be set to Y at least once or the ontology will not be created.		
REDCAP_ROOT_ ONTOLOGY	\REDCAP\	Optional, Defaults to \REDCAP\ This is the key for the root of the REDCap ontology.		
REDCAP_ONTOL OGY_FORMAT	tree	Optional, Defaults to tree This is how the ontology will be created		
		tree - All enumerated values, Yes/No will be children on the ontology		
RECAP_PROTEC	DATA_PROT	The only exception is items with checkbox, which will always be a popup Optional, Defaults to DATA_PROT		
TED_ROLE		Optional, Defaults to DATA_PROT If this redcap form has the identified value set to true, then this ontology will be protected and only users with the following i2b2 access role will be able to access it.		

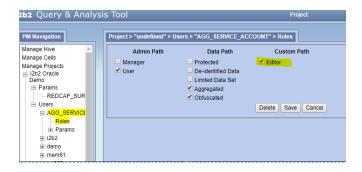
2) On the redcap side, set the Data Entry Trigger, it is under Project Setup in Enable optional modules and customizations, select Additional customizations Data Entry Trigger, and enter:

http://{i2b2 url}/i2b2/services/QueryToolService/redcapPush



Click Test to verify connection

3) Give Editor role to the project for AGG_SERVICE_ACCOUNT(optional DATA_PROT, DEID, LDS)



4) Submit a form and check to see if the ontology was created.

Totalnum Scripts Setup

1. In the Release_1-7/NewInstall/Metadata/ run the ant script to create the stored procedures.

ant -f data_build.xml create_metadata_procedures_release_1-7

- 2. Run the stored procedures on your database. This can be done in two ways.
 - a. In the Release_1-7/NewInstall/Metadata/ run the ant script to create the stored procedures.
 - i. POSTGRESQL : ant -f data_build.xml db_metadata_run_total_count_postgresql
 - ii. ORACLE : ant -f data_build.xml db_metadata_run_total_count_oracle
 - iii. SQL SERVER : ant -f data_build.xml db_metadata_run_total_count_sqlserver

b. Execute the RunTotalNum stored procedure on your database. This can take several hours. Example Usage:

Oracle: begin RUNTOTALNUM('observation_fact','i2b2demodata'); end;

Note: If you get the error as: ERROR at line 1: ORA-01031: insufficient privilege, then run the command: *grant create table to (DB USER)*

SQL server: exec RUNTOTALNUM

PostgreSQL:

select RUNTOTALNUM('observation_fact','public')

- -- (replace 'public' by the schema name for the fact table)
- -- If using a schema other than public for metadata, you might need to run "set search_path to 'i2b2metadata', 'public'

" first as well

3. When finished, verify it is complete by checking that c_totalnum columns in your ontology tables contain numbers (not nulls).

These total counts will be visible in the ontology browser in the web client.

ACT Ontology Setup

This will allow you to install the ACT ontology as a separate project in i2b2. Note that this will create a project with ONLY the ontology - no data. At this time, using the demodata with the ACT ontology is not supported. You will need to load your own data to run queries using the ontology.

• In the Release_1-7/NewInstall/Metadata/db.properties file change the db.project from demo to act

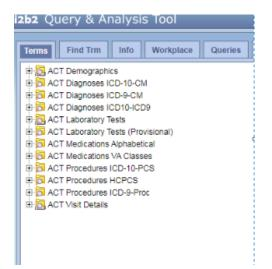
mikes-mbp:Metadata mem61\$ more db.properties
Database setup parameters
db.type=oracle
db.username=i 2h2rrot_bia
db.password=dearer
db.server=localhost:1521:xe
db.driver=oracle.jdbc.driver.OracleDriver
db.url=jdbeored
db.project=demo CHANGE THIS TO ACT</td
db.dimension=OBSERVATION_FACT
db.schemaname=I2B2DEMODATA

- Create new Project **ACT** in the Admin tool
- Add AGG SERVICE Account to the Project
- Add new dblookup-row with parameters under CRC, Ontology and workplace to set up the project path(example as in below)

O DB-Lookup	Name	DB Schema	JNDI Data Source	DB Server	Owner ID	Project Path	
Workplace Cell	Demo	i2b2demodata2.dbo	java:/SQLServerDemoDS	SQLSERVER	@	ACT/	

• Run the ant script against create_metadata_tables_release_1-7 and db_metadata_load_data.

This will create the new ACT Ontology structure under project ACT.



Using Extended Query-By-Value Flags

This is a community contributed feature, turned off by default, and has only been minimally tested by the core i2b2 team.

An expanded set of lab flag values can be easily modified by users to support their needs or expanded to the full set of HL7/LOINC flag values. The expanded list is toggleable via an added config setting in the i2b2_ui_config.js. (Note: Only numeric lab results have the flag functionality included.)

With the expanded set of lab values, the base 'A','L','H' are omitted to prevent collisions with things like "CH" (Critical High) or "CL" (Critical Low) due to the indexOf function call to determine if a flag is in the list.

To use the expanded lab flag set, make ETL changes to accommodate the expanded list of values you would like to use and modify i2b2_ui_config.js to match.

Configuring the Expanded Webclient Left Pane

[Terms	Find Terms	Info	Workplace	Queries	Find Queries	ð 🔽 🖣
							1

To set the webclient to start with the left pane in the new expanded mode, make sure this new parameter is added to i2b2_config.js.

startZoomed: true

The .zip file for this release defaults to this mode.

Changelog

Database Drivers

The JDBC drivers were updated to the following versions.

Driver	New Version
ojdbc8.jar	Oracle 12.2.0.1
postgresql-42.2.5.jar	PostgreSQL 42.2.5
mssql-jdbc-7.0.0.jre8.jar	MS Sql Server 7.0.0

i2b2 Database Changes

- Small changes to the i2b2 Database.
 - Property files were moved into the database in the new Hive table HIVE_CELL_PARAMS.
 - Query type classname property moved from the properties file to the CRC table QT_QUERY_RESULT_TYPE in a new CLASSNAME field
- Totalnum counts to Ontology Terms in the demo data that is delivered with the software along with the Stored procedures used for creating the counts.
- ACT Ontology

i2b2 Server and Client Changes

New Features and Improvements

- [CORE-378] Find Terms should display partial results when maximum is exceeded
- [CORE-377] Admin interface
- [CORE-352] Show hierarchy in Find Terms

- [CORE-348] Improve build process, auto-build entire WAR file
- [CORE-347] Refactor to remove XML config files
- [CORE-346] OKTA
- [CORE-345] Replace old Spring Libraries
- [CORE-344] Support for NTLM2
- [CORE-345] Replace old Spring Libraries
- [CORE-343] Replace old Spring Libraries
- [CORE-345] Provide totalnum counting scripts
- [CORE-341] Add a findByName filter for results inside other results
- [WEBCLIENT-310] Mauro Bucalo contribution: totalnum in find, improved date filters
- [WEBCLIENT-309] Find Terms should display partial results when maximum is exceeded
- [WEBCLIENT-308] UNC Contribution: Configurable extended lab result flags
- [WEBCLIENT-306] Beth Israel contribution: commas in counts, query option infrastructure
- [WEBCLIENT-299] Fully spell out words in tabs
- [WEBCLIENT-298] open web issue management for i2b2
- [WEBCLIENT-287] Improved term info panel
- [WEBCLIENT-285] New webclient documentation
- [WEBCLIENT-282] Improve find terms view
- [WEBCLIENT-281] Left side panels tabbed instead of stacked
- [WEBCLIENT-279] Query status window resize to show graphs
- [WEBCLIENT-174] Previous query run as a query-in-query containing unsupported concepts does not draw the timeline
- [WEBCLIENT-104] Add Print functionality to i2b2 web client help files

Bug Fixes

- [CORE-367] When a SHRINE query is rerun in i2b2 the date parameter seems to be lost.
- [CORE-366] Error on API request on endpoint /i2b2/services/QueryToolService/publishDataRequest
- [CORE-308] Full Request XML message is stored in the QT_PDO_QUERY_MASTER table
- [CORE-362] db_metadata_load_identified_data does not exist
- [CORE-358] Issues with 1.7.10 VM image
- [CORE-353] DBLookup pages not all fields appear
- [CORE-333] Query run with Text search with words that contain a space and a dash is erroring out
- [CORE-332] OracleLarge db give db error for Ontology terms 'Encounters', 'Enrollment, 'VitalSigns'
- [CORE-231] CRC: PDO query does not escape characters
- [CORE-224] SQL Server: Database error when no start_date on a temporal query
- [CORE-222] Visit_Dimension event set in PDO not returning
- [WEBCLIENT-312] Find Term tab- context menu shows Find Term in Tree" item without any item selection

- [WEBCLIENT-311] Find Terms- Search by "Any Category" not displaying right msg if no match found
- [WEBCLIENT-303] Find Terms Category Diagnosis ICD10 showing as Diagnosis
- [WEBCLIENT-302] Find Terms- Search by term matching more than 2000 count -resulting in application
- [WEBCLIENT-294] Webclient Reports "QUERY CANCELLED" While Query Is Still Running
- [WEBCLIENT-293] A large number of results when searching by name hangs the webclient
- [WEBCLIENT-288] Right Click on Find Terms Persists
- [WEBCLIENT-273] Query report displays individual pt as "undefined" on loading the previous query after run
- [WEBCLIENT-272] temporal query with workplace contents in constraint population panel not running
- [WEBCLIENT-254] 2b2 Admin page not displaying all the rows from dblookup table for the projects
- [WEBCLIENT-231] Able to set Date constraint on previous queries/ptset as concept
- [WEBCLIENT-223] Admin uses last URL from PM_CELL_DATA in getAllDbLookups call
- [WEBCLIENT-159] Run/Rerun a temporal query without events is not displaying msg that minimum 2 events are required

i2b2 Release 1.7.12a

Release Date: May, 2020

Release 1.7.12a includes fixes for the i2b2 Web Client, i2b2 Core Server, and Postgres and SQLServer database Stored Procedures. The notable changes in this release are:

- Updated QueryProcessorUtility to improve handling of the Medium and Large Process Queues.
- Added support for Find Terms to return results using the Hierarchical View even for very large result sets.
- Fixed issues with Redcap import for Postgres database due to stored procedure INSERT_EID_MAP_FROMTEMP.
- Improvement of Totalnum counting stored procedures computation for very large Ontologies (>1.5 million elements) and very large data, on Postgres and SQLServer.
- · Prevent the left pane on the i2b2 webclient from becoming small when the splitter is dragged

i2b2 Server Side Fixes:

- [CORE-392] Queueing is not working as designed
- [CORE-393] REDcap import does not work in Postgres
- [CORE-387] Hierarchical view turns off if there are >1000 results, even if only a few hundred are returned Full Request XML message is stored in the QT_PDO_QUERY_MASTER table

i2b2 Web Client Fixes:

[WEBCLIENT-328] - Webclient behaves oddly when splitter is moved to make left panel very small

i2b2 Database Fixes:

[CORE-389] - Totalnum performance improvements on Postgres and SQLServer

[CORE-393] - REDcap import does not work in Postgres